

Teaching Reading

IN TODAY'S ELEMENTARY SCHOOLS

12th Edition

BETTY D. ROE

Tennessee Technological University

SANDY H. SMITH

Cumberland University

NANCY J. KOLODZIEJ

Tennessee Technological University



Australia • Brazil • Japan • Korea • Mexico • Singapore • Spain

United Kingdom • United States

This is an electronic version of the print textbook. Due to electronic rights restrictions, some third party content may be suppressed. Editorial review has deemed that any suppressed content does not materially affect the overall learning experience. The publisher reserves the right to remove content from this title at any time if subsequent rights restrictions require it. For valuable information on pricing, previous editions, changes to current editions, and alternate formats, please visit www.cengage.com/highered to search by ISBN#, author, title, or keyword for materials in your areas of interest.

Important Notice: Media content referenced within the product description or the product text may not be available in the eBook version.



Teaching Reading in Today's Elementary Schools, 12th Edition Betty D. Roe, Sandy H. Smith, and Nancy J. Kolodziej

Product Director: Marta Lee-Perriard

Product Manager: Steve Scoble

Content Developer: Jessica Alderman

Product Assistant: Megan Nauer
Marketing Manager: Andrew Miller

Art Director: Helen Bruno

Senior Content Project Manager: Samen Iqbal Production Management and Composition: MPS

Manufacturing Planner: Doug Bertke Composition and Production Service:

MPS Limited

Photo Researcher: Anjali Kambli Text Researcher: Ramya Selvaraj Copy Editor: Heather Mann

Cover and Text Designer: Jennifer Wahi

Cover Images: Girl smiling while reading a book, iStockPhoto.com/PicturePartners; children and teacher reading, iStockPhoto.com/FatCamera.

© 2019, 2012, Cengage Learning, Inc.

Unless otherwise noted, all content is © Cengage Learning

ALL RIGHTS RESERVED. No part of this work covered by the copyright herein may be reproduced or distributed in any form or by any means, except as permitted by U.S. copyright law, without the prior written permission of the copyright owner.

For product information and technology assistance, contact us at **Cengage Customer & Sales Support, 1-800-354-9706** or **support.cengage.com.**

For permission to use material from this text or product, submit all requests online at **www.cengage.com/permissions.**

Library of Congress Control Number: 2017939498

Student Edition:

ISBN-13: 978-1-337-56629-2

Loose-leaf Edition:

ISBN-13: 978-1-337-56628-5

Cengage Learning

20 Channel Center Street Boston, MA 02210 USA

Cengage is a leading provider of customized learning solutions with employees residing in nearly 40 different countries and sales in more than 125 countries around the world. Find your local representative at www.cengage.com.

Cengage products are represented in Canada by Nelson Education, Ltd.

To learn more about Cengage platforms and services, visit **www.cengage.com**. To register or access your online learning solution or purchase materials for your course, visit **www.cengagebrain.com**.

Printed in the United States of America
Print Number: 01 Print Year: 2017

Brief Contents

- The Reading Act 1
- Assessment and Intervention 28
- Understanding Diverse Literacy Needs 60
- **Emergent Literacy** 79
- Word Recognition 109
- Phonics 140
- 7 Fluency 168
- **Q Vocabulary** 189
- Comprehension, Part 1 227
- 10 Comprehension, Part 2 270
- Major Approaches and Materials for Literacy Instruction 320
- Content Area Literacy 373



Preface xiii

About the Authors xxi

1

The Reading Act 1

PROFESSIONAL	RESOURCE	DOWNLOAD:	Anticipation/
Reaction (Guide 2		

1-1 The Importance of Reading 3

PROFESSIONAL RESOURCE DOWNLOAD: Putting It Into

Practice: Reading for Enjoyment 4

1-2 The Reading Product 4 **1-3 The Reading Process** 5

PROFESSIONAL RESOURCE DOWNLOAD: Figure 1.1:

Aspects of the Reading Process 6

1-3a Sensory and Perceptual Aspects of Reading 6

PROFESSIONAL RESOURCE DOWNLOAD: Putting It Into

Practice: Visual Accommodations 7

PROFESSIONAL RESOURCE DOWNLOAD: Putting It Into

Practice: Auditory Accommodations 8

1-3b Sequential Aspects of Reading 8

1-3c Experiential Aspects of Reading 9

1-3d The Relationship Between Reading and Thinking 11

1-3e The Relationship of Reading to Learning 11 1-3f Reading as an Associational Process 12

PROFESSIONAL RESOURCE DOWNLOAD: Putting It Into

Practice: Positive Reinforcement 12

1-3g Affective Aspects of the Reading Process 12

PROFESSIONAL RESOURCE DOWNLOAD: Seeing It In

Practice: Motivating Students to Read 13
PROFESSIONAL RESOURCE DOWNLOAD: Seeing It In

Practice: Attitude toward Reading 14

1-3h Constructive Aspects of the Reading Process 14

1-4 Reading Theories 15

1-4a Subskill Theories 15

1-4b Interactive Theories 16

1-4c Transactive Theories 17

1-4d Taking a Balanced Approach 19

1-5 Principles of Teaching Reading 19

Summary 26

For Your Journal 27

... And For Your Portfolio 27



Assessment and Intervention 28

PROFESSIONAL RESOURCE DOWNLOAD: Anticipation/ Reaction Guide 29

2-1 Academic Accountability 30

PROFESSIONAL RESOURCE DOWNLOAD: Putting It Into

Practice: Standards 31
2-2 Formal Assessment 32

2-2a Summative Assessments 32

2-2b Norm-Referenced Assessments 33

PROFESSIONAL RESOURCE DOWNLOAD: Seeing It In

Practice: Assessment Terminology 33

2-2c Criterion-Referenced Tests 34

2-2d Curriculum-Based Measurements 34

PROFESSIONAL RESOURCE DOWNLOAD: Figure 2.1:

Sample CBM-R Graph 35

2-3 Informal Assessment 36

2-3a Observation 37

PROFESSIONAL RESOURCE DOWNLOAD: Putting It Into

Practice: Evaluation through

Observation 37

2-3b Anecdotal Records 38

PROFESSIONAL RESOURCE DOWNLOAD: Figure 2.2:

Anecdotal Record 38

2-3c Checklists and Rating Scales 38

PROFESSIONAL RESOURCE DOWNLOAD: Figure 2.3:

Literacy Observation Checklist 39

2-3d Rubrics 39

2-3e Conferences and Interviews 39

PROFESSIONAL RESOURCE DOWNLOAD: Putting It Into

Practice: Rubrics 40

PROFESSIONAL RESOURCE DOWNLOAD: Putting It Into	PROFESSIONAL RESOURCE DOWNLOAD: Figure 2.7:
Practice: Conference or Interview	Checklist of Traits of Prosodic Reading 49
Questions 40	PROFESSIONAL RESOURCE DOWNLOAD: Table 2.1:
2-3f Retellings 40	Average Reading Rates at Mid-Year 49
PROFESSIONAL RESOURCE DOWNLOAD: Figure 2.4:	2-3j Further Considerations about Informal
Rubric for Oral or Written Retelling of a	Assessment 50
Narrative 41	2-4 Self-Assessment 51
2-3g Portfolio Assessments 41	PROFESSIONAL RESOURCE DOWNLOAD: Figure 2.8:
PROFESSIONAL RESOURCE DOWNLOAD: Putting It Into	Self-Check Exercise 52
Practice: Portfolios 42	PROFESSIONAL RESOURCE DOWNLOAD: Putting It Into
2-3h Formative Assessments 42	Practice: Evaluating Literary Interests 53
PROFESSIONAL RESOURCE DOWNLOAD: Putting It Into	2-5 Using Assessment to Guide
Practice: Cloze Test Construction and	Intervention 53
Implementation 43	2-5a Planning for Intervention 53
PROFESSIONAL RESOURCE DOWNLOAD: Figure 2.5:	2-5b Response to Intervention (RTI) 54
Informal Reading Inventory 45	2-5c Assessing Text Difficulty 55
PROFESSIONAL RESOURCE DOWNLOAD: Putting It Into	PROFESSIONAL RESOURCE DOWNLOAD: Figure 2.9:
Practice: Miscue Analysis 46	Cloze Test 56
2-3i Diagnostic Assessment 47	Summary 57
PROFESSIONAL RESOURCE DOWNLOAD: Figure 2.6:	For Your Journal 58
Assessing Sight Word Recognition 47	And For Your Portfolio 59
Understanding Diverse Literacy 	Needs 60
The state of the s	

PROFESSIONAL RESOURCE DOWNLOAD: Anticipation/ Reaction Guide 61 **Diverse Learners** 69 **3-1 Defining Diversity** 62 PROFESSIONAL RESOURCE DOWNLOAD: Figure 3.1: Diversity Self-Reflection 63 3-2 Historical Perspectives on Diversity 63

3-3 Pedagogical Perspectives 65

PROFESSIONAL RESOURCE DOWNLOAD: Seeing It In

Practice: Language Proficiency

Assessment 66

3-3a Culturally Responsive Teaching 67

PROFESSIONAL RESOURCE DOWNLOAD: Putting It Into

Practice: Creating an Inclusive and Culturally Responsive Classroom 67 3-3b Creating a Literate Environment 68

3-4 Instructional Supports for

PROFESSIONAL RESOURCE DOWNLOAD: Figure 3.2:

Sample Exit Ticket Template 71 3-4a Response to Intervention 72

PROFESSIONAL RESOURCE DOWNLOAD: Putting It Into

Practice: Tiered Instruction for English

Language Learners 72 3-4b Use of Technology 73

PROFESSIONAL RESOURCE DOWNLOAD: Putting It Into

Practice: Literacy Strategies for Gifted

Students 74 Summary 77

For Your Journal 77

... And For Your Portfolio 78

Emergent Literacy 79

PROFESSIONAL RESOURCE DOWNLOAD: Anticipation/

Reaction Guide 80

4-1 Learning Theories 81

4-1a Marie Clay's Literacy Processing Theory 81

4-1b Piaget's Theory of Cognitive Development 82

4-1c Vygotsky's Theory of Cognitive Development 82

4-2 Language Development 83

PROFESSIONAL RESOURCE DOWNLOAD: Putting It Into

Practice: Concept of Word Mini-Lesson 84 4-2a Developing Oral Language Skills 85

PROFESSIONAL RESOURCE DOWNLOAD: Putting It Into

Practice: Opportunities for Oral

Expression 86

PROFESSIONAL RESOURCE DOWNLOAD: Putting It Into

Practice: Children's Literature Selections for

Creative Dramatics 88

4-3 Learning to Read and Write

4-3a Developing Phonemic Awareness 88

PROFESSIONAL RESOURCE DOWNLOAD: Putting It Into Practice: Developing Phonemic Awareness 89 4-3b Preparation for Phonics 89 4-3c Letter Recognition and the Alphabetic	Seeing It In Practice: One Teacher's Reflections on Student Writing Progress 99 Putting It Into Practice: Experience Stories 100 4-5 Classroom Environment 101		
Principle 90	Seeing It In Practice: Kindergarten Literacy		
4-3d Print Concepts and Print Conventions 90	Activities 101		
PROFESSIONAL RESOURCE DOWNLOAD: Seeing It In	4-5a Diversity in A Literacy-Centered		
Practice: We Can Read 91	Classroom 102		
4-4 Developmentally Appropriate Practices 91	4-5b Importance of Experiential		
4-4a Print-Rich Environments 92	PROFESSIONAL RESOURCE DOWNLOAD: Putting It Into Practice: Providing a Direct Experience Lesson Overview 103		
PROFESSIONAL RESOURCE DOWNLOAD: Putting It Into			
Practice: Literacy-Rich Environment 92			
4-4b Environmental Print 92			
PROFESSIONAL RESOURCE DOWNLOAD: Seeing It In	4-5c Importance of Choice 103		
Practice: Environmental Print 93	4-6 Home and School Connections 104		
4-4c Reading Aloud 93 Seeing It In Practice: Reading from a Pocket	PROFESSIONAL RESOURCE DOWNLOAD: Figure 4.6: Sample Family Letter 105		
Chart 94	4-7 Assessment and Early Intervention 106		
PROFESSIONAL RESOURCE DOWNLOAD: Putting It Into	4-7a Reading Recovery 106		
Practice: A Shared-Book Experience 95	4-7b Success For All 106		
4-4d Guided Reading 95	Summary 107		
4-4e Encouraging Student Writing 96	For Your Journal 107		
4-4f Early Writing Strategies 96	And For Your Portfolio 108		
Word Recognition 109	Cooling It In Dreation Dovoloping Sight		
PROFESSIONAL RESOURCE DOWNLOAD: Anticipation/ Reaction Guide 110	Seeing It In Practice: Developing Sight Vocabulary 122		
5-1 Word-Recognition Strategies 111	5-4 Context Clues 122		
5-2 General Guidelines for Teaching Word	5-4a Picture Clues 122		
Recognition 112	5-4b Semantic and Syntactic Cues (Clues) 123		
5-2a Word Recognition Should Lead to	Putting It Into Practice: Use of Oral		
Comprehension 112	Context 123		
5-2b Instruction Should Address Students'	5-4c Teaching Strategies for Using Context		
Individual Needs 112	Clues 124		
5-2c Direct Instruction Can Help 113	Putting It Into Practice: Basal Reader		
Putting It Into Practice: Helping Struggling	Vocabulary Instruction 126		
Readers with Word Recognition 114	5-5 Phonics 126		
5-2d Coaching Can Help 114	5-6 Structural Analysis 127		
5-2e Using Literature Can Help 114	5-6a Inflectional Endings 127		
5-3 Sight Words 114	PROFESSIONAL RESOURCE DOWNLOAD: Putting It Into		
5-3a Teaching Sight Words 115 5-3b Choosing Sight Words 116	Practice: Recognizing Inflectional Ending -s 128		
5-3c Introducing Sight Words 116	Putting It Into Practice: Recognizing		
PROFESSIONAL RESOURCE DOWNLOAD: Table 5.1:	Inflectional Endings 129		
Fry's Instant Words: The First 100	Putting It Into Practice: Using -'s for the		
Words 117	Singular Possessive 129		
Putting It Into Practice: Introducing Sight	Putting It Into Practice: Where Does the		
Words 117	Apostrophe Go? 129		
Putting It Into Practice: Attending to Word	Putting It Into Practice: Figure 5.3: Example		
Details 119	of Completed Activity 130		
5-3d Practice with Sight Words 119	5-6b Prefixes and Suffixes 130		

and Suffixes 131		
5-6c Contractions 131		
Putting It Into Practice: Contractions 132		
5-6d Compound Words 133		
Putting It Into Practice: Recognizing Parts of		
Compound Words 133		
5-6e Introduction to Syllabication and		
Accent 133		
Putting It Into Practice: Syllabication 134		
5-7 Dictionary Study 134		
5-7a Interpreting Phonetic Respellings and		
Accent Marks 134		
Phonics 140		
r nonics 140		
PROFESSIONAL RESOURCE DOWNLOAD: Anticipation/		
Reaction Guide 141		
6-1 Benefits of Learning Phonics 142		
6-2 Terminology 142		
PROFESSIONAL RESOURCE DOWNLOAD: Seeing It In		
Practice: Development of Phonics		
Knowledge 143		
6-3 Variability and Phonics 144		
6-3a Consonants 144		
PROFESSIONAL RESOURCE DOWNLOAD: Table 6.1:		
Variations of Consonant		
Sounds 144		
6-3b Consonant Blends and Consonant		
Digraphs 145		
PROFESSIONAL RESOURCE DOWNLOAD: Table 6.2:		
Consonant Digraphs That Do Not Maintain		
Original Sounds 145		
6-3c Vowels 146		
PROFESSIONAL RESOURCE DOWNLOAD: Table 6.3:		
Vowel Variations 146		
PROFESSIONAL RESOURCE DOWNLOAD: Table 6.4:		
Vowel Markings 146		
6-3d Vowel Digraphs 146		
PROFESSIONAL RESOURCE DOWNLOAD: Table 6.5:		
Vowel Digraphs That Do Not Maintain		
Original Sounds 146		
6-3e Diphthongs 146		
PROFESSIONAL RESOURCE DOWNLOAD: Table 6.6:		
Vowel Diphthongs 146		
6-4 Elements of Effective Phonics		
Instruction 147		
6-4a Prerequisites for Phonics		
Instruction 147		
6-4b Reinforcement and Context 147		
Putting It Into Practice: Developing Phonics		

Prerequisites 148

Putting It Into Practice: Recognizing Prefixes

PROFESSIONAL RESOURCE DOWNLOAD: Putting It Into Practice: Accent Marks 135 Putting It Into Practice: Pronunciation Key 136 5-8 Word-Recognition Procedure 137 PROFESSIONAL RESOURCE DOWNLOAD: Figure 5.4: Word Recognition Procedure 137 5-8a Word Study Instruction Sequence 138 Summary 139 For Your Journal 139 ... And For Your Portfolio 139 PROFESSIONAL RESOURCE DOWNLOAD: Figure 6.2: List of Predictable Books/Decodable Books/Alphabet Books 149 6-4c Phonics Generalizations 149 Putting It Into Practice: Helping English-Language Learners Benefit from Phonics Instruction 150 **Putting It Into Practice: Phonics** Generalizations 151 6-4d Aspects of Syllabication and Accent Related to Phonics 152

Putting It Into Practice: Phonetic

Respellings 135

6-5 Approaches to Teaching Phonics 153 6-5a The Synthetic Approach 153 Putting It Into Practice: Working with Consonant Sounds 154 Putting It Into Practice: Segmenting and Blending Words 155 6-5b The Analytic Approach 155 Seeing It In Practice: Teaching Phonics through Literature 156 Putting It Into Practice: Analytic-Deductive Lesson Plan for Soft Sound of c 157 6-5c Combining Approaches: Onsets and Rimes 157 Putting It Into Practice: Analytic-Inductive Lesson Plan for Initial Consonant 158 PROFESSIONAL RESOURCE DOWNLOAD: Table 6.7: Onsets and Rimes 158 Putting It Into Practice: Onsets and Rimes 159 Putting It Into Practice: Analogy or Compare/ Contrast Approach 160 6-6 Specific Teaching Strategies 160 6-6a Key Words 161 6-6b Consonant or Vowel Substitution 161 Putting It Into Practice: Consonant or Vowel Substitution 161 6-6c Rhymes 161

6-6d Word Walls 161 **Putting It Into Practice: Rhyming** Activities 162 6-6e Games 162 **6-7 Putting Phonics Instruction** into Perspective 162

Putting It Into Practice: Phonics Activities 163 PROFESSIONAL RESOURCE DOWNLOAD: Figure 6.5: Phonics Ouiz. 165 Summary 166 For Your Journal 167 ... And For Your Portfolio 167

Fluency 168

PROFESSIONAL RESOURCE DOWNLOAD: Anticipation/ Reaction Guide 169 7-1 Overview of Fluency 170 PROFESSIONAL RESOURCE DOWNLOAD: Figure 7.1: Strategies to Promote Fluency 170 **7-2 Accuracy** 171 7-2a Strategies to Improve Accuracy 171 PROFESSIONAL RESOURCE DOWNLOAD: Putting It Into Practice: Zap! 172 PROFESSIONAL RESOURCE DOWNLOAD: Figure 7.3: Decoding Strategies 173 **7-3 Prosody** 173 7-3a Strategies to Improve Prosody 174 PROFESSIONAL RESOURCE DOWNLOAD: Figure 7.4: Fluency Cube and Spinner 174 PROFESSIONAL RESOURCE DOWNLOAD: Putting It Into Practice: Rhythm Walks 175 7-4 Reading Rate 175 7-4a Strategies for Explicitly Teaching Reading Rate 176 7-5 Integrating the Three Components

7-5a Simultaneously Assessing the Three Components of Fluency 177 PROFESSIONAL RESOURCE DOWNLOAD: Figure 7.5: Running Record Form 178 7-5b Strategies to Promote Accuracy, Prosody, and Rate 180 PROFESSIONAL RESOURCE DOWNLOAD: Seeing It In Practice: Rapping and Fluency—Front and Center 181 Seeing It In Practice: Choral Reading with Robert Munsch Books 182 PROFESSIONAL RESOURCE DOWNLOAD: Table 7.1: Books for Shared and Choral Reading 183 PROFESSIONAL RESOURCE DOWNLOAD: Putting It Into Practice: Engaging in Fluency Practice with Poems for Multiple Voices 184 PROFESSIONAL RESOURCE DOWNLOAD: Putting It Into **Practice:** Implementing Readers Theater 186 Summary 187 For Your Journal 188

... And For Your Portfolio 188

Vocabulary 189

of Fluency 177

PROFESSIONAL RESOURCE DOWNLOAD: Anticipation/ Reaction Guide 190 8-1 Importance of Teaching Vocabulary 191 8-2 General Principles of Vocabulary Instruction 191 PROFESSIONAL RESOURCE DOWNLOAD: Figure 8.1: General Principles of Vocabulary Instruction 192 8-3 Vocabulary Development 192 8-3a Complexity of the Task 193 8-3b Choosing Words for Instruction 193 PROFESSIONAL RESOURCE DOWNLOAD: Figure 8.2: Three Tiers of Vocabulary 193 8-3c Instructional Procedures 195 8-3d Building Readers' Schemata 196 PROFESSIONAL RESOURCE DOWNLOAD: Seeing It In **Practice:** Using Literature Selections to

Develop Vocabulary 199

8-4 Active Involvement and Student

Engagement 199

8-4a Relating Vocabulary to Background Knowledge and Experiences 199 8-4b Constructing Definitions 200 8-4c Semantic Impressions 201 8-4d Illustrating Words 201 8-4e Using Learning Aids 201 8-4f Dramatizing Words 201 8-4g Self-Selected Vocabulary Activities 202 8-4h Word Play 203 PROFESSIONAL RESOURCE DOWNLOAD: Putting It Into Practice: Word Play 203 8-5 Context Clues and Vocabulary Development 204 8-5a Locating Context Clues 204 8-5b Using Context Clues 205 Using Context Clues 206

PROFESSIONAL RESOURCE DOWNLOAD: Figure 8.4: PROFESSIONAL RESOURCE DOWNLOAD: Putting It Into **Practice:** Appropriate Dictionary Types of Morphemes 208 PROFESSIONAL RESOURCE DOWNLOAD: Seeing It In Definitions 218 Practice: The Prefix un- 209 PROFESSIONAL RESOURCE DOWNLOAD: Putting It Into PROFESSIONAL RESOURCE DOWNLOAD: Seeing It In **Practice:** Multiple Meanings of Practice: Use of Morphemic Analysis Words 218 Skills 209 PROFESSIONAL RESOURCE DOWNLOAD: Figure 8.9: PROFESSIONAL RESOURCE DOWNLOAD: Seeing It In Synonym Crossword Puzzle 219 Practice: Compound Words 210 8-9 Word Origins and Histories 219 8-7 Categorization 211 8-10 Figurative Language 220 8-7a Word Sorts and Word Walls 211 Putting It Into Practice: Figures of PROFESSIONAL RESOURCE DOWNLOAD: Putting It Into Speech 221 **Practice:** Classification PROFESSIONAL RESOURCE DOWNLOAD: Putting It Into Game 212 Practice: Similes and Metaphors in 8-7b Analogies and Word Lines 213 Literature 222 8-7c Semantic Maps and Word **8-11 Special Words** 222 Webs 214 8-11a Homonyms or Homophones 222 PROFESSIONAL RESOURCE DOWNLOAD: Putting It Into PROFESSIONAL RESOURCE DOWNLOAD: Figure 8.7: Word Webs to Teach Synonyms for Practice: Homonym Activity 223 Commonly Used Words 215 8-11b Homographs 223 8-7d Semantic Feature Analysis 216 8-11c Synonyms 223 8-11d Antonyms 224 PROFESSIONAL RESOURCE DOWNLOAD: Figure 8.8: 8-11e New Words 224 Semantic Feature Analysis Chart 216 8-12 Combining Strategies 224 8-8 Use of a Dictionary and Thesaurus 217 Summary 225 PROFESSIONAL RESOURCE DOWNLOAD: Putting It Into For Your Journal 226 ... And For Your Portfolio 226 Practice: Dictionary Use 217 Comprehension, Part 1

PROFESSIONAL RESOURCE DOWNLOAD: Anticipation/
Reaction Guide 228

9-1 The Reader 229

9-1a The Readers' Schemata 230

PROFESSIONAL RESOURCE DOWNLOAD: Figure 9.1:

Traits of Exemplary Teachers of Reading & Writing 232

Putting It Into Practice: Activating

Schemata 232

Putting It Into Practice: Development and Use of Schemata 233

9-1b Other Aspects Related to the Reader 233

PROFESSIONAL RESOURCE DOWNLOAD: Figure 9.2:

Flow of Information During Reading 234

PROFESSIONAL RESOURCE DOWNLOAD: Figure 9.4:

Howard Gardner's Multiple Intelligences 235

9-2 The Reading Situation 235

9-2a Purposes for Reading 235

9-2b Audience 236

9-2c Importance of Task to Student 237

9-2d The Physical Context 237

9-3 The Text 238

9-3a Sentence Comprehension 238

PROFESSIONAL RESOURCE DOWNLOAD: Putting It Into

Practice: Chronological-Order

Paragraphs 240

9-3b Organizational Patterns 240

Putting It Into Practice: Cause-and-Effect

Paragraphs 241

9-3c Types of Text 241

9-3d Important New Literacy Concerns 242

9-3e Helping English-Language Learners

Comprehend Text 245

9-4 Interaction of The Reader, The Reading Situation, and the Text 246

9-4a Prereading Strategies and

Activities 246

PROFESSIONAL RESOURCE DOWNLOAD: Figure 9.6:

Strategies for Use Before, During, and After Reading 247

PROFESSIONAL RESOURCE DOWNLOAD: Anticipation
Guide 248

PROFESSIONAL RESOURCE DOWNLOAD: Seeing It In

Practice: Use of Anticipation/Reaction

Guides 248

9-4b During-Reading Strategies and Activities 251 PROFESSIONAL RESOURCE DOWNLOAD: Seeing It In Practice: Think-Aloud Session 252 PROFESSIONAL RESOURCE DOWNLOAD: Figure 9.7: Strategy Use Example: A Skilled Reader's Possible "Flow Chart" 255 9-4c Postreading Strategies and Activities 256 9-4d General Strategies and Activities 258	PROFESSIONAL RESOURCE DOWNLOAD: Figure 9.8: Discussion Web 259 PROFESSIONAL RESOURCE DOWNLOAD: Putting It Into Practice: Developing Knowledge of Story Structure 264 PROFESSIONAL RESOURCE DOWNLOAD: Figure 9.12: Sample Story Frames 265 9-4e Working with Struggling Readers 267 Summary 268 For Your Journal 269 And For Your Portfolio 269
Comprehension, Part 2 270	
PROFESSIONAL RESOURCE DOWNLOAD: Anticipation/ Reaction Guide 271 10-1 Literal Comprehension 272 10-1a Finding Details 272 PROFESSIONAL RESOURCE DOWNLOAD: Putting It Into Practice: Helping Students Learn to Locate Details 273 PROFESSIONAL RESOURCE DOWNLOAD: Putting It Into Practice: Locating Details in a News Story 273 10-1b Understanding Sequence 273 PROFESSIONAL RESOURCE DOWNLOAD: Putting It Into Practice: Activities to Practice Sequence 274 10-1c Following Directions 274 PROFESSIONAL RESOURCE DOWNLOAD: Putting It Into Practice: Activities to Practice Following Directions 274 PROFESSIONAL RESOURCE DOWNLOAD: Putting It Into Practice: Following Directions 275 10-1d Recognizing Cause-and-Effect	PROFESSIONAL RESOURCE DOWNLOAD: Putting It Into Practice: Detecting the Author's Purpose 285 PROFESSIONAL RESOURCE DOWNLOAD: Putting It Into Practice: Drawing Conclusions 286 PROFESSIONAL RESOURCE DOWNLOAD: Seeing It In Practice: Figurative Language Instruction 287 10-2b Critical Reading 288 Seeing It In Practice: Comparing a Book and a Video 293 PROFESSIONAL RESOURCE DOWNLOAD: Putting It Into Practice: The Value of Using Current Texts 295 PROFESSIONAL RESOURCE DOWNLOAD: Putting It Into Practice: Fact and Opinion in Informational Narrative Text 298 PROFESSIONAL RESOURCE DOWNLOAD: Putting It Into Practice: Fact and Opinion in Editorials 298 PROFESSIONAL RESOURCE DOWNLOAD: Figure 10.7: Propaganda Techniques 299
Relationships 275 10-2 Higher-Order Comprehension 275	PROFESSIONAL RESOURCE DOWNLOAD: Putting It Into Practice: Propaganda 299
PROFESSIONAL RESOURCE DOWNLOAD: Putting It Into Practice: Story Impressions 277 10-2a Interpretive Reading 277 Seeing It In Practice: Pronoun Referents 279 PROFESSIONAL RESOURCE DOWNLOAD: Figure 10.1: Facts About Main Ideas 281 PROFESSIONAL RESOURCE DOWNLOAD: Putting It Into Practice: Main Ideas 281 PROFESSIONAL RESOURCE DOWNLOAD: Putting It into Practice: Inferring Unstated Main Ideas 282 PROFESSIONAL RESOURCE DOWNLOAD: Seeing It In Practice: Finding Main Ideas 283	PROFESSIONAL RESOURCE DOWNLOAD: Figure 10.8: Website Evaluation Questions 300 PROFESSIONAL RESOURCE DOWNLOAD: Putting It Into Practice: Critical Reading 301 10-2c Creative Reading 301 PROFESSIONAL RESOURCE DOWNLOAD: Putting It Into Practice: Visualization 303 10-2d Close Reading 304 PROFESSIONAL RESOURCE DOWNLOAD: Figure 10.10: Traits of Close Reading Scaffolds 305 PROFESSIONAL RESOURCE DOWNLOAD: Table 10.1: Close Reading Example 306 10-3 Effective Questioning 309
PROFESSIONAL RESOURCE DOWNLOAD: Seeing It In Practice: Inferring Cause-and-Effect Relationships 284 PROFESSIONAL RESOURCE DOWNLOAD: Seeing It In Practice: Detecting Mood 285	10-3a Preparing Questions 310 PROFESSIONAL RESOURCE DOWNLOAD: Figure 10.11: Bloom's Taxonomy 310 PROFESSIONAL RESOURCE DOWNLOAD: Figure 10.12: Types of Questions 314

10-3b Helping	Students Answer
Questions	314
PROFESSIONAL R	ESOURCE DOWNLOAD: Figure 10.13:
O 1: 4	B 1 0 - 11

Question-Answer Relationships (QARs) 316 10-3c Helping Students Generate Questions 316

10-4 Comprehension Challenges for Struggling Readers 317

Summary 318 For Your Journal 318

... And For Your Portfolio 319

11 Major Approaches and Materials for **Literacy Instruction** 320

PROFESSIONAL RESOURCE DOWNLOAD: Anticipation/ Reaction Guide 321

11-1 Integrating the Language Arts 322

11-1a Organizing the Integrated Language Arts Classroom 322

Putting It Into Practice: Integrated Language Arts Lesson 323

PROFESSIONAL RESOURCE DOWNLOAD: Seeing It In

Practice: Developing a Literature-Based Thematic Unit That Integrates the Language Arts 324

11-1b Selecting Reading Materials 325

PROFESSIONAL RESOURCE DOWNLOAD: Table 11.2:

Literary Genres 326

11-2 Basal (or Core) Reading Programs 331

11-2a Uses and Misuses of Basal Materials 332

11-2b Instructional Procedures Used with Basal Reading Series 333

Putting It Into Practice: Making

Predictions 338

11-3 Guided Reading 338

11-3a Preparing for Guided Reading 339

11-3b Components of the Guided Reading Lesson 339

11-3c Professional Development Regarding Guided Reading 341

11-4 Literature-Based Approaches 342

11-4a Sustained Silent Reading (SSR) 342

Putting It Into Practice: The Goldilocks

Principle 343

11-4b Read Alouds 343

Seeing It In Practice: Reading Aloud to

Students 344 11-4c Storytelling 345 11-4d Whole-Class Reading of a Core Book 345

Seeing It In Practice: Whole-Class Reading of

a Core Book 348

11-4e Literature Circles 348

11-4f Thematic Literature Units 350

11-4g Reading Workshop 353

Seeing It In Practice: Reading Workshop 356

11-4h Literature-Based Programs and English-Language Learners 357

PROFESSIONAL RESOURCE DOWNLOAD: Table 11.4:

Bilingual Trade Books 358

11-5 Programmed Instruction 359

11-6 Balanced Literacy 360

11-7 The Reading-Writing Connection 360

Seeing It In Practice: Cross-Cultural Connections 361

11-7a A Process-Writing Approach 362

Seeing It In Practice: Cross-Grade Process Writing 363

11-7b Language Experience Approach 364 Putting It Into Practice: Making Books from

Language Experience Stories 365

Seeing It In Practice: The Language Experience Approach with Struggling

Readers 366

Seeing It In Practice: Language Experience Approach with English-Language

Learners 367

11-7c Reading and Writing with Journals 367

11-7d Writing Workshop 369

11-7e Digital Storytelling 370

Summary 371

For Your Journal 372

... And For Your Portfolio 372

19 Content Area Literacy

PROFESSIONAL RESOURCE DOWNLOAD: Anticipation/ Reaction Guide 374

12-1 Content-Area Textbooks Compared with **Basal Reading Series** 376

12-2 Difficulty of Text and Supplementary Materials 377

PROFESSIONAL RESOURCE DOWNLOAD: Putting It Into

Practice: Differentiating Instruction 378

12-3 Alternatives to Exclusive Use of Content-Area Textbooks 379 12-3a Trade Books 379

Copyright 2019 Cengage Learning, All Rights Reserved, May not be copied, scanned, or duplicated, in whole or in part. WCN 02-200-202

12-4 General Techniques For Content-Area	12-7e Manipulative Materials 392
Reading 382	PROFESSIONAL RESOURCE DOWNLOAD: Putting It Into
12-4a Study Methods 383	Practice: Integrating Strategies 393
12-4b Other Techniques to Improve	12-8 Creating Instructional Units 393
Retention 384	12-8a Thematic Content Units 393
12-5 Motivating Students to Read 385	PROFESSIONAL RESOURCE DOWNLOAD: Putting It Into
12-6 Learning Text Structure 386	Practice: Thematic Units 394
12-6a Graphic Organizers 386	PROFESSIONAL RESOURCE DOWNLOAD: Figure 12.7:
PROFESSIONAL RESOURCE DOWNLOAD: Figure 12.1:	ELA Thematic Unit of Study on Inequality and
Kelsey's Foldable Book on Spiders 387	Civil Rights 395
12-6b Paragraph Frames 387	12-8b Literature-based Units Across the
12-6c Study Guides 388	Curriculum 399
12-6d Content-Process Guides 388	12-9 Integrating Strategies 399
PROFESSIONAL RESOURCE DOWNLOAD: Figure 12.2:	PROFESSIONAL RESOURCE DOWNLOAD: Figure 12.8:
Content-Process Study Guide 388	Literature-Based Unit Across the
12-6e Pattern Guides 389	Curriculum 399
PROFESSIONAL RESOURCE DOWNLOAD: Figure 12.3:	12-9a Language Arts 400
Comparison-Contrast Guide for States of	PROFESSIONAL RESOURCE DOWNLOAD: Putting It Into
Matter 389	Practice: Oral Language Instruction 400
PROFESSIONAL RESOURCE DOWNLOAD: Figure 12.4:	12-9b Literature 401
Cause-and-Effect and Comparison Contrast	12-9c Social Studies 403
Pattern Guide Based on Seven Years'	12-9d Mathematics 405
War 389	PROFESSIONAL RESOURCE DOWNLOAD: Putting It Into
12-6f Press Conference 389	Practice: Mathematics Symbols 406
12-6g Readers Theater 390	12-9e Science and Health 408
12-7 Writing Techniques that Support Content-	PROFESSIONAL RESOURCE DOWNLOAD: Seeing It In
Area Reading 390	Practice: Mathematics Lesson Based on
PROFESSIONAL RESOURCE DOWNLOAD: Figure 12.5:	Literature 409
Semantic Feature Matrix for Geometric	12-10 Helping English-Language Learners
Shapes 391	Develop Content Literacy 412
12-7a Feature Analysis Plus Writing 391	12-11 Helping Struggling Readers Develop
12-7b Webs Plus Writing 391	Content Literacy 413
12-7c Using Learning Logs 391	Summary 414
PROFESSIONAL RESOURCE DOWNLOAD: Figure 12.6:	For Your Journal 415
Web for Content Material 392	And For Your Portfolio 415
12-7d Using Content Material with Reading of	

Glossary 416 References 423 Name Index 450 Subject Index 458

Fiction and Writing 392



Preface

Teaching reading in today's schools presents teachers with a number of interesting challenges. Teachers are expected to

- prepare all students to do well on mandatory, high-stakes standardized tests based on national, state, and local standards, as well as on those developed by professional associations, such as the International Literacy Association and the National Council of Teachers of English;
- · choose methods that are research-based and represent best practices;
- integrate an ever-changing array of technology;
- choose materials that are high quality, including appropriate trade books from the multitude of children's titles that are available;
- use assessment to determine students' strengths and needs and use observation and assessment data to plan instruction; and
- meet the needs and interests of an increasingly diverse population of students, including English-language learners (ELLs) and students with a variety of special instructional needs.

Our Mission

In this book, we strive to give aspiring teachers and in-service teachers the tools to meet these challenges in the following ways:

- We address the skills and strategies that meet important standards for reading instruction and that are covered by the stressful high-risk tests.
- We present a multitude of techniques for teaching these skills and strategies
 that are based on best practice and a sound research base. Updated research
 is included in each chapter.
- We embrace a balanced approach to reading instruction to actively engage students in child-centered learning that conveys the message that comprehension is the ultimate goal of reading. We advocate reading instruction that integrates the language arts and new literacies to ensure that all students are on paths to being college and career ready.
- We provide up-to-date information on technology that is currently being used in schools and by many of today's students outside of school.
- We suggest materials that can be used to enhance reading instruction and reading across the curriculum, including many trade books that add both information and interest value to lessons. We encourage intentionally selecting materials that meet students' needs, learning styles, and interests, as well as integrate the use of complex text that will prepare students for further growth in comprehension.
- We show how teachers can differentiate instruction to meet the needs of all students in a diverse educational setting, including English-language learners, students with disabilities, and gifted learners.

We want to empower teachers to become informed decision-makers rather than merely followers of plans provided by others. Toward that purpose, we offer information about many methods and materials for reading instruction, along with sound principles to help teachers choose among these options for their specific students and situations.

Our primary aim is to prepare teachers to develop students' abilities in comprehending text and reading fluently. But we are also committed to helping teachers foster their students' enjoyment of reading.

Audience for the Text

Teaching Reading in Today's Elementary Schools is designed for use in introductory reading education courses for both preservice and in-service elementary school classroom teachers. It also will meet the needs of introductory courses for teachers preparing to become reading specialists or literacy coaches and administrators who need to understand reading instruction to serve as instructional leaders in their schools' reading programs.

The large amount of the school day spent on reading instruction in the primary grades makes this content especially important to the primary-grade teacher. In addition, in all grades, students must possess a repertoire of strategies to read informational text in the content areas as well as during reading blocks, making our coverage of content-area reading and study skills essential for teachers. Our book—particularly the chapter on content-area reading—contains information that will help teachers implement reading instruction across the curriculum.

Learning Features of this Text

This text offers several unique chapter features that help accomplish the previously outlined goals. The following text features are designed to organize and summarize content, provide practical information, and help students learn the concepts and strategies in the text:

- Learning Objectives are listed at the beginning of each chapter and are aligned directly to the main headings within the chapter.
- Professional Teaching Standards from the International Literacy Association
 (ILA) Standards for Reading Professionals and the Common Core State
 Standards that correlate to the chapter content are listed at the beginning of
 each chapter. A detailed correlation chart listing the standards coverage in
 each chapter appears on the inside front and back covers of the book.
- Anticipation/Reaction Guides at the beginning of each chapter help students activate their background knowledge, provide purposes for reading the material, and offer opportunities to reinforce the ideas as the students return to the guides after reading. These are available as Professional Resource Downloads (PRDs) to facilitate instructors' use of them.
- Key Vocabulary terms alert students to important concepts presented in the chapter, and are defined in the text and in the Glossary at the back of the book. This vocabulary can be reviewed using the flash cards available on MindTap.
- Chapter Introductions in each chapter help students develop a mental set for reading the chapter and give them a framework into which they can fit the ideas they will read about.
- Marginal icons appear throughout the text, connecting specific content to the core topics that are integral to the entire text. The marginal icons are as follows:



Assessment



Intervention/ Struggling Reader



Technology





Research/Theory

- Seeing It in Practice boxes present vignettes of actual classroom use of the strategies presented, offering a true context for the strategies and materials discussed in the text.
- Putting It into Practice boxes provide model activities, lesson plans, and teaching suggestions that students can try in field experiences, student teaching, teaching residency, or in their own classrooms.
- Numerous examples of student work and teacher resources offer additional clarification for information in the text.
- Professional Resource Downloads provide instructors and students with appropriate tools for use in their present and future classrooms. These resources include summaries of strategies and practices, checklists, sample questionnaires, activities, assessments, and other useful documents that are downloadable from MindTap and often customizable. The Professional Resource Download label identifies these items throughout the text.
- Time for Reflection is a learning aid located at strategic points throughout each chapter to encourage readers to think about the subject matter that has been presented and decide where they stand on debated issues.
- For Your Journal at the end of each chapter presents topics that students
 can write about in order to further their understanding of the ideas and
 methods presented in the chapter.
- ... And For Your Portfolio at the end of each chapter presents ideas to include in a portfolio for assessment purposes.
- The Glossary contains meanings of specialized terms used in this book.

New to this Edition

This edition presents information with a full-color design, conversion of text into graphics when suitable, and addition of many visuals that will appeal to twenty-first century learners and will support their understanding of the content. The many changes that elementary schools have undergone in the twenty-first century are reflected in this new edition of our book. We have included coverage on topics of recent prominence, such as:

- the Standards movement
- standardized and informal assessment
- Response to Intervention (RTI)
- close reading
- differentiated instruction
- informational reading
- new literacies
- digital applications
- complex text
- text leveling (including Lexile levels)
- guided reading
- ways to help diverse populations (especially English-language learners and struggling readers) receive special attention

To increase utility to students and instructors, some reorganization of chapters and internal information has also taken place; for example, a new chapter on fluency and a chapter about meeting the literacy needs of diverse learners have been included. Additional information about assessments has been included throughout the book, and particularly in the chapter that is dedicated to the topic. Rather than having technology information isolated in a chapter, we integrated technology throughout the book. This information is easily located with the use of the technology marginal icons.

Key changes in this edition include:

- New full-color design featuring many new or improved color illustrations and color photographs enhances the reading experience and highlights what's important for the student.
- New numbered learning objectives, listed at the beginning of each chapter and correlated with main headings throughout the chapter, provide a framework for students as they read, helping them to locate key content and understand expected outcomes.
- New chapter on diversity is devoted to helping prospective teachers teach in a culturally responsive manner and meet the needs of today's diverse learners.
- New chapter on fluency provides specific information about its relevance to the reading process and ways to provide instruction to improve fluency.
- New examples of student work show authentic classroom materials.
- Updated information on standards that teachers must meet helps prospective teachers understand their profession more completely.
- New marginal icon for Research/Theory highlights the theory connections within chapters, helps prospective teachers understand the reasons for practices, and assists them with teacher preparation assessments, such as the Praxis and edTPA.
- New examples of applications of children's literature have been integrated in various sections throughout the book to alert readers to useful resources.
- MindTap for Education is a fully customizable online learning platform
 with interactive content designed to help students learn effectively and prepare them for success in the classroom. Through activities based on real-life
 teaching situations, MindTap elevates students' thinking by giving them experiences in applying concepts, practicing skills, and evaluating decisions,
 guiding them to become reflective educators.

Chapter-by-Chapter Changes

All chapters have been revised to reflect the suggestions of the reviewers and our beliefs about teachers' needs in the current school settings.

- Chapter 1: The Reading Act has evolved to reflect the changing needs
 of children in today's classrooms and current legislative and social influences on teachers of literacy. Additional information and research about
 meeting the diverse needs of children, including sensory and perceptional
 issues and the use of RTI to meet struggling readers' needs, have been
 incorporated.
- Chapter 2: Assessment and Intervention has been updated to reflect current legislative policies. New examples and explanations about the following assessment topics have been addressed: curriculum-based measures (CBMs), sight words, phonics, prosody, reading rate, and self-assessment.
- Chapter 3: Understanding Diverse Literacy Needs is a new chapter in this
 edition, and it is devoted to sharing suggestions for meeting the needs of
 a variety of diverse learners in today's classrooms. A number of teaching
 strategies provide guidance for teachers about best practices to improve
 their effectiveness in a diverse classroom.
- Chapter 4: Emergent Literacy includes a new section about Marie Clay's
 literacy processing theory, which will provide readers with significant
 theoretical information about emergent literacy. New information on the
 use of interactive read-alouds for emergent readers has been included.
 Several new figures, such as a continuum of children's early literacy
 development, and new student samples will further promote readers'
 comprehension of the text.

- Chapter 5: Word Recognition includes additional research support about the relationship between word recognition and comprehension. Specifically, Perfetti's verbal efficiency theory is emphasized, providing prospective teachers with more information about the importance of developing sight words and word recognition strategies; this information can support their edTPA portfolios and Praxis essays. The first 100 of Fry's Instant Words appear in the chapter, and the entire 1,000 words are offered as a PRD. A new Putting It into Practice explains a concrete activity to help students understand the placement of apostrophes for possessive nouns.
- Chapter 6: Phonics has received prominent attention on recent standardized assessments for future teachers, such as Praxis exams and edTPA. Thus, new information regarding open and closed syllables and voiced and unvoiced sounds has been added. More examples about other phonics terms and generalizations have been included as well. Child-centered and kinesthetic teaching strategies (such as Elkonin boxes and word sorts) have received increased attention in the text and include new visuals, so teachers can more readily apply their knowledge in instructional settings.
- Chapter 7: Fluency is a new chapter in this edition and addresses the components of accuracy, prosody, and rate. Each component is discussed, and strategies to positively impact students' ability in each area are included.
- Chapter 8: Vocabulary continues to address the development of word
 meanings and provides numerous practical strategies for effective vocabulary instruction, including academic vocabulary in content areas. The
 chapter features step-by-step instructions on how to implement a variety
 of strategies and techniques with accompanying examples of authentic
 student work or templates to assist with planning.
- Chapter 9: Comprehension, Part 1 has undergone a variety of changes to show alignment with the Common Core State Standards. Information about new literacies and how reading in different modes affects comprehension has been included in this chapter, and several concepts (such as traits of effective teachers and multiple intelligences) appear in new reader-friendly graphics. Each of these graphics is available as a PRD. New student examples of a K-W-L, semantic web, and story map have also been integrated.
- Chapter 10: Comprehension, Part 2 includes a new section about close reading, including scaffolds that can be used and a detailed example of how to conduct close reading with a popular trade book. This example can be used by the instructor to model close reading, or students can use it with peers or children to immerse themselves in a close reading lesson. A new Putting It into Practice: Story Impressions provides readers with another idea for using prediction to enhance comprehension. In addition, several new graphics have been added to facilitate readers' comprehension of topics such as main idea, propaganda techniques, and Bloom's taxonomy.
- Chapter 11: Major Approaches and Materials for Literacy Instruction has been substantially revised and includes new information on text complexity, interactive read-alouds, and leveled readers/texts, including Lexile levels. In addition, a considerable amount of new information has been added regarding guided reading, e-books, reading workshop, and writing workshop. To support readers' understanding, 12 new figures and 3 new tables have been added to this chapter, including three new examples of student work, three new excerpts from a teacher's manual, and a chart of bilingual books that includes a variety of languages prevalent in U.S. classrooms.
- Chapter 12: Content Area Literacy has undergone substantial revision to integrate information from Chapters 12 and 13 from the prior edition, as well as the visual literacy material from Chapter 2 in the prior edition, and to reflect

current content area policies and practices. New topics in this chapter include text complexity and frontloading. In addition, significant updates have been made in the topics of differentiated instruction, electronic books, graphic organizers, instructional units, and student motivation. Furthermore, new figures have been added to enhance readers' understanding.

Accompanying Teaching and Learning Resources

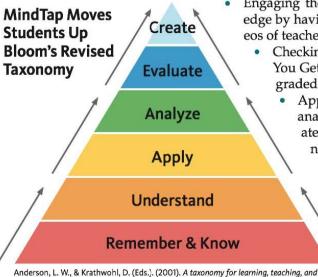
The twelfth edition of *Teaching Reading in Today's Elementary Schools* is accompanied by an extensive package of instructor and student resources.

MindTap™: The Personal Learning Experience

MindTap for *Teaching Reading in Today's Elementary Schools* represents a new approach to teaching and learning. A highly personalized, fully customizable learning platform with an integrated e-portfolio, MindTap helps students to elevate thinking by guiding them to:

- Know, remember, and understand concepts critical to becoming a highly effective teacher of literacy;
- Apply concepts, create curriculum and tools, and demonstrate performance and competency in key areas in the course, including professional and state education standards;
- Prepare artifacts for a professional portfolio and subsequent state licensure, to launch a successful teaching career; and
- Develop the habits to become a reflective practitioner.

As students move through each chapter's Learning Path, they engage in a scaffolded learning experience, designed to move them up Bloom's Taxonomy, from lower- to higher-order thinking skills. The Learning Path enables preservice students to develop these skills and gain confidence by:



assessing: A revision of Bloom's taxonomy of educational objectives. New York: Longman.

- Engaging them with chapter topics and activating their prior knowledge by having them watch and answer questions about authentic videos of teachers teaching and children learning in real classrooms;
 - Checking their comprehension and understanding through Did You Get It? assessments, with varied question types that are autograded for instant feedback;
 - Applying concepts through mini-case scenarios—students analyze typical teaching and learning situations and then create a reasoned response to the issue(s) presented in the scenario; and
 - Reflecting about and justifying the choices they made within the teaching scenario problem.

MindTap helps instructors facilitate better outcomes by evaluating how future teachers plan and teach lessons in ways that make content clear and help diverse students learn, assessing the effectiveness of their teaching practices, and adjusting their instruction as needed. MindTap enables instructors to facilitate better outcomes by:

Making grades visible in real time through the Student Progress App so students and instructors always have access to current standings in the course;

- Using the Outcome Library to embed national education standards and align them to student learning activities, and also allowing instructors to add their state's standards or any other desired outcome;
- Allowing instructors to generate reports on students' performance with the click of a mouse against any standards or outcomes that are in their MindTap course; and
- Giving instructors the ability to assess students on state standards or other local
 outcomes by editing existing MindTap activities or creating their own and then
 by aligning those activities to any state or other outcomes that the instructor has
 added to the MindTap Outcome Library.

MindTap for *Teaching Reading in Today's Elementary Schools* helps instructors easily construct their course because it integrates into the existing Learning Management System and saves instructors time by allowing them to fully customize any aspect of the learning path. Instructors can change the order of the student learning activities, hide activities they don't want for the course, and—most importantly—create custom assessments and add any standards, outcomes, or content they want to include (e.g., YouTube videos, Google docs). Learn more at www.cengage.com/mindtap.

Online Instructor's Manual and Test Bank

An online instructor's manual accompanies this book; it has undergone extensive revision from the 11th edition. It contains information to assist the instructor in planning instruction for the course, including chapter outlines, learning objectives, discussion questions, teaching and learning activities, field experiences, and additional online resources. For assessment support, the updated and expanded test bank includes multiple-choice, short answer, and essay questions for each chapter.

PowerPoint Lecture Slides

A set of PowerPoint slides is available for each chapter and can assist instructors with their lectures by providing coverage of the key concepts. Each slide lists the number of the associated objective and heading in the chapter.

Cognero

Cengage Learning testing powered by Cognero is a flexible online system that allows instructors to author, edit, and manage test bank content from multiple Cengage Learning solutions; create multiple test versions in an instant; and deliver tests from an LMS, classroom, or wherever they are needed.

Acknowledgments

We are indebted to many people for their assistance in the preparation of this text. We also would like to recognize the contribution that Elinor P. Ross made to the third through seventh editions of the book.

Although we would like to acknowledge the many teachers and students whose inspiration was instrumental in the development of this book, we cannot name all of them. We offer recognition to the following reviewers:

Sherry Been, Northeastern State University
Dr. Benjamin A. Boche, Concordia University, Chicago
Dr. Nicole Luongo, Saint Peter's University
Laura A. Mitchell, University of Houston, Downtown
Sarah Vogt, Central New Mexico Community College
Robert Williams, Radford University
Min Zou, Southeast Missouri State University

XX

In addition, we express appreciation to those who have granted permission to use sample materials or citations from their respective works. Credit for these contributions has been given in the source lines.

The invaluable assistance provided by Michael Roe in proofreading and collecting permissions is greatly appreciated. Grateful acknowledgment is also given to our editors—Steven D. Scoble, Katie Seibel, Jessica Alderman, Samen Iqbal, and Stacey Lutkoski—for their assistance throughout the development and production of the book.

Betty D. Roe Sandy H. Smith Nancy J. Kolodziej



About the Authors

BETTY D. ROE is a professor emerita at Tennessee Technological University. She formerly was the Director of the Ph.D. in Exceptional Learning Program and Professor of Curriculum and Instruction. She earned her doctorate at the University of Tennessee in Curriculum and Instruction with Reading emphasis. She is the lead author of several textbooks, including Secondary School Literacy Instruction, Informal Reading Inventory, Teaching Reading in Today's Middle Schools, An Introduction to Teaching the Language Arts, Integrating Language Arts Through Literature & Thematic Units, Teaching Through Stories: Yours, Mine and Theirs, and Student Teaching and Field Experiences Handbook. She has experience teaching in the intermediate grades and tutoring first through twelfth graders in a reading clinic. She currently does workshops on use of storytelling to meet standards across the curriculum in language arts and content areas. Throughout her career she has been active in the International Literacy Association and the Tennessee Reading Association.

SANDY H. SMITH is a professor in the School of Humanities, Education, and the Arts at Cumberland University where she serves as Director of the Special Education program. She has a doctorate from Tennessee State University. She taught for 20 years in K–12 special education and elementary education classrooms before joining a full-time university faculty in 1996. She currently teaches courses in literacy, special education, and English language arts at both the undergraduate and graduate levels. She has co-authored *Teaching Through Stories: Yours, Mine and Theirs, Teaching Reading in Today's Middle Schools*, and *Student Teaching and Field Experience Handbook*. Sandy is also an active member of the International Literacy Association and Tennessee Reading Association.

NANCY J. KOLODZIEJ is a professor at Tennessee Technological University where she has taught literacy courses since 2004. She holds a doctoral degree from Lehigh University, Bethlehem, Pennsylvania. She has taught public school, grades K–8, in California and Pennsylvania for a total of 12 years. In addition to co-authoring the twelfth edition of *Teaching Reading in Today's Elementary Schools*, Nancy is the author of *Learning Station Models for the Middle Grades*, a book published by the Association of Middle Level Education, and the co-author of *Secondary School Literacy Instruction: The Content Areas*. Nancy is also an active member of the International Literacy Association; she is on the Review Board of *The Reading Teacher* and *The Reading Professor* and was a member of ReadWriteThink's national eight-member advisory panel.



The Reading Act

LEARNING OBJECTIVES

After reading this chapter, you should be able to:

- 1-1 Identify a number of examples that support the need for and importance of reading.
- 1-2 Explain how communication occurs during the reading event.
- 1-3 Explain how the various aspects of the reading process combine to create the product of communication.
- 1-4 Apply research-based evidence from a variety of theories to understand how the reading event occurs.
- 1-5 Identify and explain key principles of reading instruction.

STANDARDS ADDRESSED IN THIS CHAPTER



Marian International Literacy Association (ILA) Standards for Reading Professionals—Revised 2010

Standard 1: Foundational Knowledge

Standard 2: Curriculum and Instruction

Standard 3: Assessment and Evaluation

Standard 4: Diversity

Standard 5: Literate Environment

Common Core State Standards for English Language Arts & Literacy in History/Social Studies, Science, and Technical Subjects

College and Career Readiness Anchor Standards for Reading

Integration of Knowledge and Ideas

Range of Reading and Level of Text Complexity

Anchor Standards for Reading: Foundational Skills K-5

Phonics and Word Recognition

Fluency

College and Career Readiness Anchor Standards for Language

Conventions of Standard English

Knowledge of Language

Vocabulary Acquisition and Use

College and Career Readiness Anchor Standards for Speaking and Listening

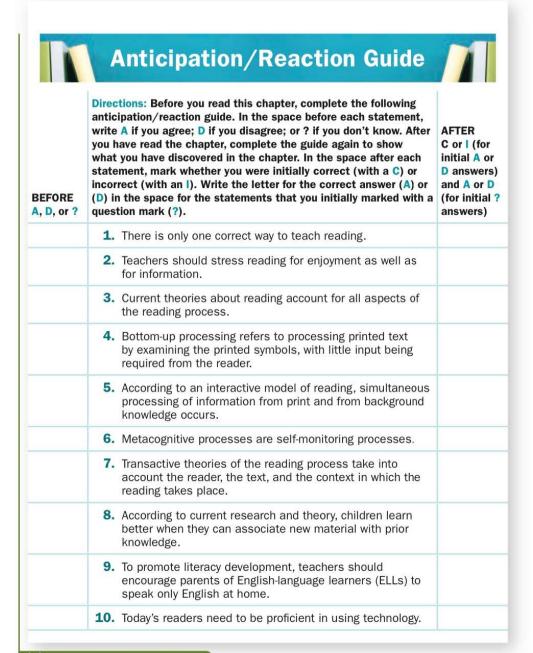
Comprehension and Collaboration

College and Career Readiness Anchor Standards for Writing

Text Types and Purposes

Production and Distribution of Writing

Research to Build and Present Knowledge



KEY VOCABULARY

Pay close attention to the following terms when they appear in the chapter:

aesthetic stance affective auditory acuity auditory discrimination automaticity balanced approach to reading instruction bottom-up processing efferent stance fluency grapheme graphophonic clues (or cues) interactive theories of reading metacognitive strategies perception phoneme schemata semantic clues (or cues) subskill theories of reading syntactic clues (or cues) technological literacy top-down processing transactive theories of reading vicarious experience visual acuity

visual discrimination

> Professional Resource Download

FEW ADULTS WOULD QUESTION the importance of reading to effective functioning in today's complex, technological world. Reading instruction has long been a priority in the school curriculum, especially in the primary or early elementary grades. As students enter the middle grades and continue throughout secondary levels, their engagement in a systematic approach to reading instruction often decreases. To develop sufficient reading strategies and higher-order thinking skills, students need instruction in appropriate reading skills and strategies at all levels. Strategies are deliberate plans or actions designed to guide readers toward one or more goals. Readers acquire reading skills when the repetition of an appropriate strategy occurs enough to make its application effortless.

Educators often face challenges in helping students recognize the importance of reading in accomplishing everyday tasks effectively and value reading as a source of information, enjoyment, and recreation. To accomplish these tasks, teachers must understand the reading act, principles of reading instruction, and theories on which effective instructional practices in reading are based. They should understand the need for a comprehensive, **balanced approach to reading instruction** and the place of reading instruction in the overall language arts curriculum. Teachers must be knowledgeable about a wide variety of reading approaches and strategies so that they can match approaches and teaching strategies to the needs of individual students. Research has shown repeatedly that teachers have more influence on the learning of students in their classrooms than does any particular method (Blair, Rupley, and Nichols, 2007).



Reading is a complex act that can be viewed as having two parts: the reading process and the reading product. The reading process has many related aspects—sensory and perceptual, sequential, experiential, thinking, learning, association, affective, and constructive—that combine to produce the reading product. However, the sequences involved in the reading process are not always the same, and different readers do not always perform them in the same way. When these aspects blend and interact harmoniously, effective communication occurs between the writer and reader. Communication, in this sense, is the product of reading and the result of comprehension of the written message.

1-1 THE IMPORTANCE OF READING

The ability to read is vital to functioning effectively in a literate society. Some children come to school with a sense of the importance of reading in their lives. Unfortunately, not all students arrive at school with this understanding, and those who do not need to be helped to acquire it. Learning to read takes effort, and children who are unable to see the value of reading in their personal activities will be less likely to exert this effort than those who do see the benefits.

Fortunately, teachers should have little trouble demonstrating to students that reading is important. Every aspect of life involves reading. Road signs direct travelers to particular destinations, inform drivers of hazards, and alert people to traffic regulations. Other useful items to read include menus in restaurants, labels on food packages, advertisements, websites, and magazines. Reading situations are inescapable. Even very young children can be helped to see the need to read the signs on restrooms, their names on desks in their classrooms, and labels on food items in the supermarket. In fact, often young children are eager to learn to read and attack the task enthusiastically.

Reading tasks become increasingly complex as students advance through the grades, and continual attention must be given to these tasks. For example, teachers can introduce middle-grade students to many needs for literacy skills through career-education activities. Students can choose occupations that interest them and analyze the reading skills that each occupation requires. Taking field trips to work environments, job-shadowing a chosen professional, and listening to resource people speak can help students see how people in different professions use reading in their jobs. Students may also analyze reading demands in a wide variety of recreational (for example, playing soccer) and functional (for example, ordering food from a menu) activities. In many cases, reading activities involve use of the Internet, including social networking websites, search engines, and e-mail.

Although functional reading is important to everyday living, reading for enjoyment is also an important goal. Teachers must attempt to show students that reading can be interesting to them for reasons other than strictly utilitarian ones. Students may read for relaxation, vicarious adventure, or aesthetic pleasure as they immerse themselves in tales of other times and places or those of the here and now. They may also read to obtain information about areas of interest or hobbies to fill their leisure time. "Putting It into Practice: Reading for Enjoyment" provides suggested ways teachers can promote a joy of reading in their classrooms.



PUTTING IT INTO PRACTICE



Reading for Enjoyment

As a teacher, you can take the following steps to help your students see reading as a pleasurable activity:

- Read to your students each day about a variety of themes and topics, from a variety of genres, and from the works of many authors.
- Make many books available for students to look at and read, and dedicate time for them to read from self-selected materials.
- Give students opportunities to share information from and reactions to their reading in both oral and written forms.
- Encourage students to relate the things that they are reading to their own experiences.
- Share with students the pleasure that you get from your recreational reading. Let them see you reading something you enjoy during dedicated recreational reading times.
- Share appropriate websites that encourage students to read, write, and participate in literacy-based activities.

Professional Resource Download

1-2 THE READING PRODUCT

The product of the reading act is the communication of thoughts and emotions by a writer to a reader, resulting in the reader's own understanding of ideas that the writer has put into print. Communication results from readers' construction of meaning through integrating their prior knowledge with the information presented in the text.

Today's readers have a wealth of knowledge available to them because they can read material that others wrote in years past. They can read of events and accomplishments that occur in other parts of the globe. Knowledge of great discoveries need not be laboriously passed from person to person by word of mouth; such knowledge is available to all who can read.

Reading is also a means of current communication. A note may inform a babysitter about where to call in case of an emergency, a memo from a person's employer can identify the work to be done, and an e-mail or text message from a friend may announce an upcoming visit. Reading can be a way to share another person's insights, joys, sorrows, or creative endeavors. Reading can also enable people to find places that they have never visited before (through maps and directional signs), to take advantage of bargains (through advertisements), or to avert

Time for Reflection

Reading has both functional and recreational uses.

What can you add to the list of ways to demonstrate to students the importance of reading and the suggestions for showing students the enjoyment of reading? disaster (through warning signs). It is difficult to imagine what life would be like without this vital means of communication.

Communication depends on comprehension, so teachers should teach reading as a thoughtful, critical, and creative process that students can master with appropriate strategies (Santman, 2006). Each aspect of the reading process contributes to the degree of comprehension attained. Word-recognition strategies are essential, but comprehension involves much more than decoding symbols into sounds; readers must construct meaning while interacting with the print.

Teachers who realize that all aspects of the reading process affect comprehension of written material can more easily identify a student's reading strengths and weaknesses, and, as a result, offer effective instructional support based on the student's need. Faulty performance related to any aspect of the reading process may result in reduced comprehension or total lack of comprehension.

Time for Reflection

Some people believe that just teaching children to pronounce words allows them to achieve communication with the authors of written materials.

What do you think, and why?

1-3 THE READING PROCESS

Reading is an extremely complex process. As Frederick McDonald stated, reading is an act that "demands complex sets of responses—some of them cognitive, some attitudinal, and some manipulative" (Downing, 1982, p. 535). When they read, students must be able to

- Perceive the symbols set before them and interpret what they see (sensory and perceptual aspect).
- Follow the linear, logical, and grammatical patterns of the written words (sequential aspect).
- Relate words back to direct experiences to give the words meaning (experiential aspect).
- Make inferences from and evaluate the material (thinking aspect).
- Remember what they learned in the past and incorporate new ideas and facts (learning aspect).
- Recognize the connections between symbols and sounds, between words and what they represent (association aspect).
- Deal with personal interests and attitudes that affect the task of reading (affective aspect).
- Put everything together to make sense of the material (constructive aspect).

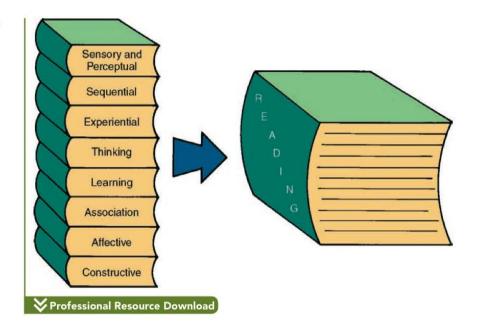
Although reading can be broken down into subskills, reading takes place only when these subskills are put together into an integrated whole, resulting in fluent reading with comprehension. Performing isolated subskills individually is not reading.

Technology has affected the teaching of reading and other literacy skills by serving as a vehicle for instruction. However, it has also added to the literacy strategies needed for functioning in today's society. Readers must now interpret information in forms other than purely linear printed text and two-dimensional, still pictures. They must also deal with sounds, video clips, and animations. They must navigate digital environments that allow nonlinear access to presented material through embedded links.

Not only is the reading process complex, but each aspect of the process is also complex. As **Figure 1.1** shows, the whole process can be likened to a series of books, with each aspect represented by a hefty volume. To completely comprehend the subject matter, students would have to integrate information from all of the volumes. The complete series would be more important than any individual volume.



Figure 1.1 Aspects of the Reading Process. ▶



1-3a Sensory and Perceptual Aspects of Reading

The reading process begins with a sensory impression, either visual (sight) or tactile (touch). Typical readers perceive the printed symbol visually; blind readers use the tactile sense. The auditory sense is also very important because a beginning stage in reading is the association of printed symbols with spoken language. A person with poor auditory discrimination may find some reading skills, especially those involved with phonics, difficult to master.

Perception

Perception involves interpretation of the sensory impressions that reach the brain. Individuals process and reorganize sensory data according to their experiential backgrounds. When a person is reading, the brain receives visual sensations from the words and phrases on the printed page. Visual perception is the interpretation of these visual sensations as the reader recognizes and gives meaning to these words and phrases. This is accomplished by associating them with the reader's previous experiences with the objects, ideas, concepts, or emotions represented.

Because readers' experiences vary, different readers may interpret a single text differently. For example, seeing the printed words *apple pie* can result not only in a visual image of a pie but also in a recollection of its smell and taste. Of course, to make these associations, the person must have prior experience with the things named by the words. Because different people have had different experiences with apple pies, and apple pies can vary in smell, taste, and appearance, people will attach different meanings to *apple pie*. Therefore, individuals will have slightly different perceptions when they encounter these or any other words.

Auditory perception is also important when readers first turn the visual symbols into sounds (phonic analysis) and then interpret the meanings of the oral words that result. Once again, they use their past experiences to attach meaning to the words they hear.

Vision

The reading act imposes many visual demands on readers. Reading requires **visual acuity** or sharpness of vision. Readers must be able to focus their eyes on a page of print that is generally fourteen to twenty inches away, as well as on various signs